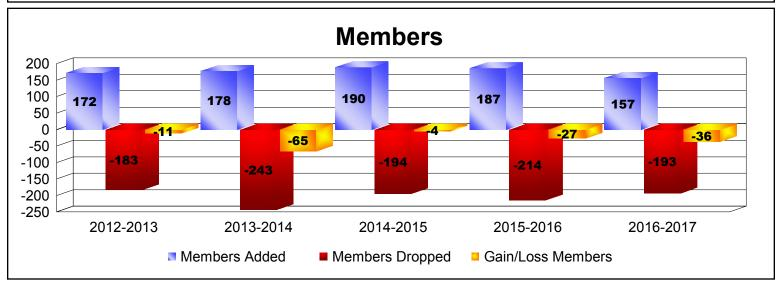
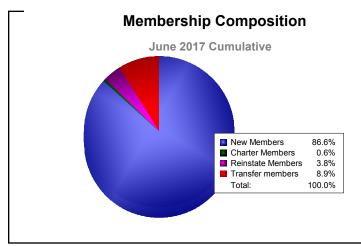
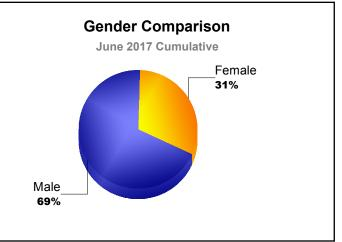
## District 201W2

Year	New Clubs	Dropped Clubs	Gain/ Loss Clubs	New Members	Charter Members	Reinstate Members	Transfer Members	Total Member Added	Total Members Dropped	Gain/ Loss Members
2012-2013	0	0	0	148	3	6	15	172	-183	-11
2013-2014	0	-4	-4	146	1	7	24	178	-243	-65
2014-2015	0	0	0	166	0	7	17	190	-194	-4
2015-2016	0	-2	-2	141	4	12	30	187	-214	-27
2016-2017	0	-1	-1	136	1	6	14	157	-193	-36
Average	0	-1	-1	147	2	8	20	177	-205	-29
-0.5 -1 -1.5							-2	-2	-1 -1	
-2 -2.5 -3 -3.5				4						
-4	2012-2013		2013-2014		2014-20	2015 2015-20		2016-2017		
			New Clubs		Dropped Clubs Gair		in/Loss Clubs			







MBR0065